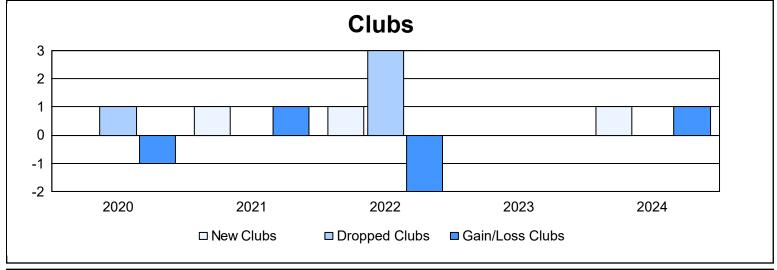
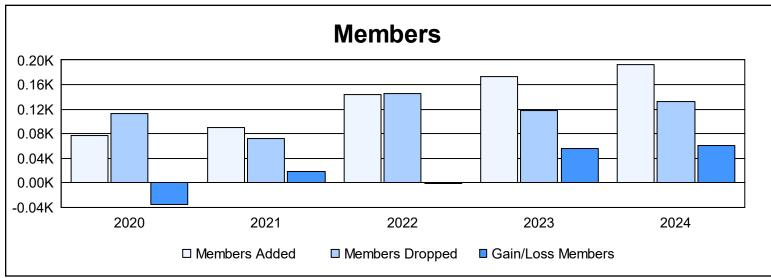
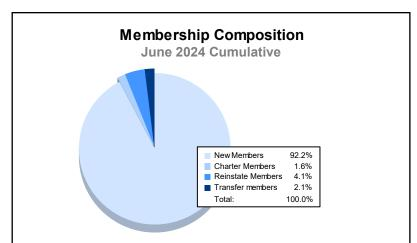
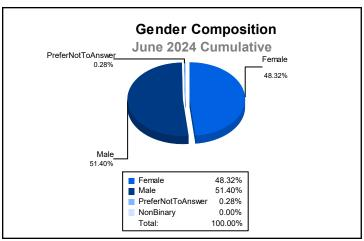
District 8 S As of June 2024 Cumulative

Year	New Clubs	Dropped Clubs	Gain/ Loss Clubs	New Members	Charter Members	Reinstate Members	Transfer Members	Total Member Added	Total Members Dropped	Gain/ Loss Members
2019-2020	0	1	-1	65	3	7	2	77	113	-36
2020-2021	1	0	1	68	18	2	2	90	72	18
2021-2022	1	3	-2	89	41	11	3	144	145	-1
2022-2023	0	0	0	160	3	6	4	173	118	55
2023-2024	1	0	1	178	3	8	4	193	132	61
Average	1	1	0	112	14	7	3	135	116	19









MBR0065 Page 2 of 2 8/14/2024 5:24:39PM